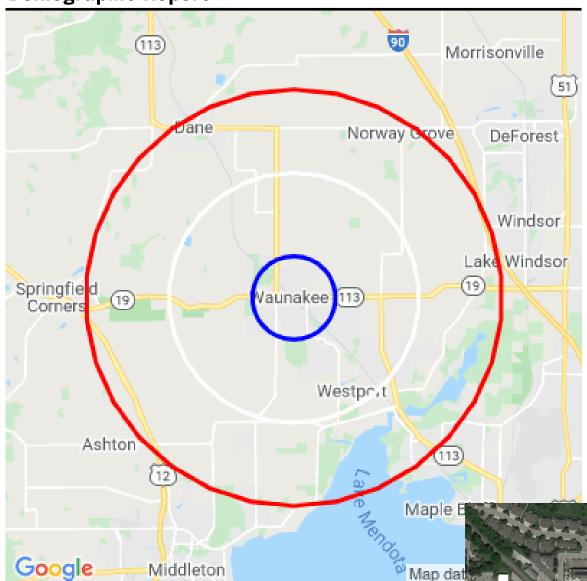


Demographic Report



Village Crossing

Map dat

Population

Distance	Male	Female	Total
1- Mile	2,304	2,484	4,788
3- Mile	4,773	4,937	9,710
5- Mile	7,117	7,023	14,140

Middleton

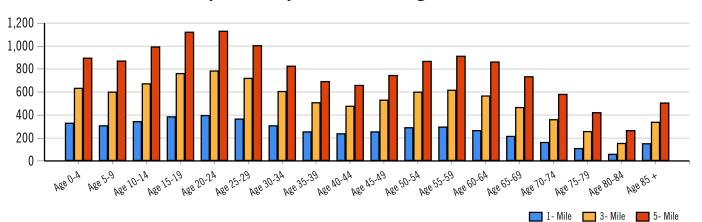




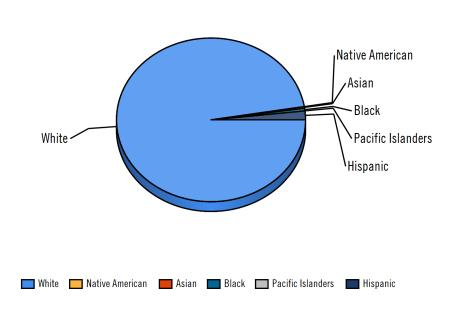




Population by Distance and Age (2018)

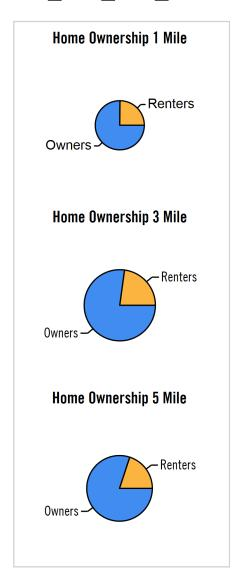


Ethnicity within 5 miles



Employment by Distance

Distance	Employed	Unemployed	Unemployment Rate
1-Mile	2,603	47	1.55 %
3-Mile	5,328	99	1.27 %
5-Mile	7,751	159	1.44 %









Village Crossing



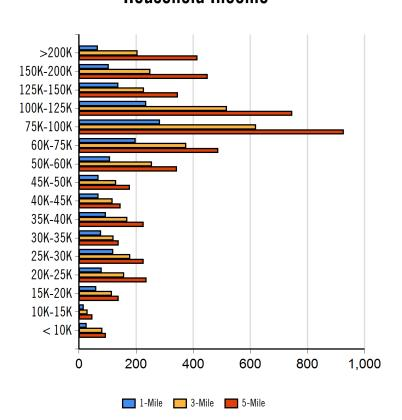
ABSTRACT Commercial Real Estate

132 E Wilson St Madison, WI 53703 | 608-239-4781

Labor & Income

	Agriculture	Mining	Construction	Manufacturing	Wholesale	Retail	Transportaion	Information	Professional	Utility	Hospitality	Pub-Admin	Other
1-Mile	16	2	254	294	47	234	52	37	332	578	168	155	137
3-Mile	42	2	516	575	132	516	131	86	652	1,221	322	270	271
5-Mile	102	4	736	800	195	807	212	155	954	1,730	421	384	356

Household Income



Radius	Median Household Income
1-Mile	\$62,401.67
3-Mile	\$87,585.67
5-Mile	\$87,517.50

Radius	Average Household Income
1-Mile	\$78,045.33
3-Mile	\$92,793.00
5-Mile	\$92,390.00

Radius	Aggregate Household Income
1-Mile	\$147,699,187.85
3-Mile	\$318,350,894.74
5-Mile	\$495,616,696.98

Education

	1-Mile	3-mile	5-mile
Pop > 25	3,012	6,243	9,115
High School Grad	724	1,510	2,325
Some College	722	1,466	2,080
Associates	323	745	1,142
Bachelors	712	1,418	1,969
Masters	125	323	500
Prof. Degree	33	90	149
Doctorate	32	55	79

Tapestry

	1-Mile	3-mile	5-mile
Vacant Ready For Rent	25 %	23 %	25 %
Teen's	76 %	67 %	75 %
Expensive Homes	0 %	0 %	0 %
Mobile Homes	0 %	8 %	16 %
New Homes	79 %	119 %	176 %
New Households	65 %	55 %	57 %
Military Households	32 %	28 %	24 %
Households with 4+ Cars	21 %	37 %	48 %
Public Transportation Users	0 %	1 %	2 %
Young Wealthy Households	0 %	34 %	76 %

This Tapestry information compares this selected market against the average. If a tapestry is over 100% it is above average for that statistic. If a tapestry is under 100% it is below average.







Village Crossing



ABSTRACT Commercial Real Estate

132 E Wilson St Madison, WI 53703 | 608-239-4781

5-Mile

Expenditures

T. 15 19	I-MIIE		3-MIIe	<u> </u>	5-Mile	<u>%</u>
Total Expenditures	91,722,999		192,684,453		291,556,811	
Average annual household	51,054	10.04.0/	57,027	10.00.0/	56,731	10.01.0/
Food	6,606	12.94 %	7,313	12.82 %	7,269	12.81 %
Food at home	4,279		4,612		4,592	
Cereals and bakery products	609		657		654	
Cereals and cereal products	216		233		232	
Bakery products	393		424		422	
Meats poultry fish and eggs	847		902		897	
Beef	199		210		209	
Pork	154		159		159	
Poultry	157		169		167	
Fish and seafood	136		150		148	
Eggs	69		73		73	
Dairy products	435		479		476	
Fruits and vegetables	871		946		942	
Fresh fruits	128		139		139	
Processed vegetables	165		175		174	
Sugar and other sweets	159		168		168	
Fats and oils	136		146		145	
Miscellaneous foods	804		865		863	
Nonalcoholic beverages	364		383		381	
Food away from home	2,327		2,701		2,677	
Alcoholic beverages	372		430		428	
Housing	18,160	35.57 %	19,834	34.78 %	19,760	34.83 %
Shelter	10,932		12,014		11,967	
Owned dwellings	6,721		7,621		7,591	
Mortgage interest and charges	3,412		3,934		3,925	
Property taxes	2,258		2,575		2,558	
Maintenance repairs	1,051		1,112		1,107	
Rented dwellings	3,307		3,279		3,282	
Other lodging	903		1,114		1,094	
Utilities fuels	4,247		4,449		4,447	
Natural gas	402		432		430	
Electricity	1,679		1,727		1,727	
Fuel oil	165		180		179	
Telephone services	1,327		1,393		1,394	
Water and other public services	673		716		715	
Household operations	1,268	2.48 %	1,430	2.51 %	1,421	2.50 %
Personal services	377	2.40 /0	440	2.01 /0	437	2.00 /0
Other household expenses	891		989		984	
Housekeeping supplies	614		676		669	
Laundry and cleaning supplies	166		179		178	
Other household products	361		399		395	
Postage and stationery	86		98		96	
Household furnishings	1,097		1,262		1,253	
Household textiles	80		95		94	
Furniture	241		304		298	
	241		304		34	
Floor coverings	139					
Major appliances			140		143	
Small appliances	90		100		99	
Miscellaneous	518	0.71.0/	587	2 72 0/	584	0.71.0/
Apparel and services	1,382	2.71 %	1,554	2.73 %	1,537	2.71 %
Men and boys	273		327		322	
Men 16 and over	229		276		272	
Boys 2 to 15	44		51		50	
Women and girls	487		546		539	
	Hoother Ewing CCIM					

1-Mile

%

3-Mile

%







Village Crossing



ABSTRACT Commercial Real Estate	132 E Wilson St N	132 E Wilson St Madison, WI 53703 608-239-4781		
Women 16 and over	409	469	462	
Girls 2 to 15	77	76	77	
Children under 2	89	94	94	

Expenditures (Continued)

	1-Mile	%	3-Mile	%	5-Mile	%
Total Expenditures	91,722,999		192,684,453		291,556,811	
Average annual household	51,054		57,027		56,731	
Transportation	7,042	13.79 %	7,766	13.62 %	7,743	13.65 %
Vehicle purchases	1,685		1,971		1,957	
Cars and trucks new	860		1,034		1,024	
Cars and trucks used	784		889		883	
Gasoline and motor oil	2,194		2,316		2,320	
Other vehicle expenses	2,659		2,860		2,859	
Vehicle finance charges	181		195		196	
Maintenance and repairs	925		1,023		1,017	
Vehicle insurance	1,212		1,252		1,257	
Vehicle rental leases	341		390		387	
Public transportation	503		617		605	
Health care	3,967	7.77 %	4,255	7.46 %	4,250	7.49 %
Health insurance	2,581		2,737		2,733	
Medical services	848		940		940	
Drugs	408		435		434	
Medical supplies	129		143		142	
Entertainment	3,085	6.04 %	3,403	5.97 %	3,396	5.99 %
Fees and admissions	598		732		723	
Television radios	1,062		1,103		1,107	
Pets toys	1,136		1,256		1,250	
Personal care products	664		752		746	
Reading	58		64		63	
Education	1,300		1,665		1,621	
Tobacco products	400		392		393	
Miscellaneous	807	1.58 %	898	1.57 %	895	1.58 %
Cash contributions	1,327		1,434		1,439	
Personal insurance	5,880		7,261		7,185	
Life and other personal insurance	182		199		199	
Pensions and Social Security	5,698		7,062		6,986	

Distance	Estimated Households			<u> </u>	Housing Occup	ied By	Hous		
	Year	Projection	2000	Change	1 Person	Family	Owner	Renter	Vacant
1-Mile	2020	3,012	2,590	13.68 %	621	2,276	2,253	759	168
3-Mile	2020	5,776	5,004	12.96 %	1,143	4,418	4,669	1,107	344
5-Mile	2020	7,090	6,225	11.50 %	1,347	5,451	5,752	1,338	457
1-Mile	2023	3,106	2,590	17.24 %	641	2,348	2,324	782	188
3-Mile	2023	5,896	5,004	15.32 %	1,169	4,509	4,794	1,102	456
5-Mile	2023	7,232	6,225	13.69 %	1,376	5,559	5,909	1,323	620





