

About the Property

Madison East Business Center is located within American Center Business Park at the intersection of Interstate 90/94/39 and U.S. 151. The Dane County business community includes more than 111,000 square feet of office space in a campusstyle setting. Interstate 90/94/39 connects the business center to the rest of the Madison Metro area, including Chicago, Milwaukee, and Minneapolis/St. Paul, while U.S. 151 links Madison to Wisconsin's thriving Fox River Valley.

For more information on Madison East Business Center, visit: sjpi.com/madisoneast



Office Buildings

4602 S Biltmore Lane	26,950 SF	
4610 S Biltmore Lane	14,310 SF	
4618–4666 S Biltmore Lane	39,290 SF	
5202 Eastpark Boulevard	30,525 SF	
Building Specifications		
Parking	4.2 per 1,000 SF	
Heat	Natural Gas	
Roof	EPDM rubber	
Construction	Masonry	
Zoning	SEC	




Madison East Business Center

5202 Eastpark Boulevard | Madison, WI 53718

Suite 112





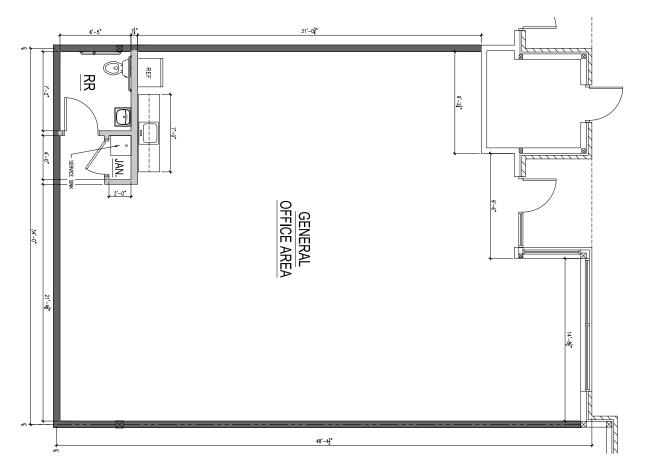


Note: This space plan is subject to existing field conditions. This drawing is proprietary and the exclusive property of St. John Properties, Inc. Any duplications, distribution, or other unauthorized use is strictly prohibited.

Total SF Available:

1,551 SF

Office space with private restroom




Availabilities

Office Space at Madison East Business Center

1,551 sq. ft.	5202 Eastpark Boulevard	Ste. 112	Office space with private restroom
2,414 sq. ft.	4610 S Biltmore Lane	Ste. 103	Private offices (4), break area, restrooms
2,553 sq. ft.	4610 S Biltmore Lane	Ste. 106	Reception area, conference room, private office with restrooms
2,715 sq. ft.	5202 Eastpark Boulevard	Ste. 104	4 private offices, open area for cubes and a 280 sq. ft. conference room; street visibility and signage opportunity
3,125 sq. ft.	4602 S Biltmore Lane	Ste. 101 & 118	Private offices (3), large and small conference room, and a large storage area
9,503 sq. ft.	4618-4622 S Biltmore Lane		All office, end cap with several private offices, conference rooms, break room, storage and designated reception area
10,850 sq. ft	4602 S Biltmore Lane	Ste. 105-111	Private offices (9) with conference room and break room







Contact Us

Gregory Fax

Regional Partner, Wisconsin
GFax@sjpi.com | 262.524.0100

Wisconsin Regional Office:

2000 Pewaukee Road | Suite A Waukesha, WI 53188





262.524.0100 | SJPI.COM/WISCONSIN